Innolumis

INSTALLATION MANUAL

Nicole

INSTALLATIEHAN DLEIDING INSTRUCTIONS DE MONTAGE MONTAGEANLEITUNG ISTRUZIONI DI MONTAGGIO INSTRUCCIONES DE MONTAJE













IK08



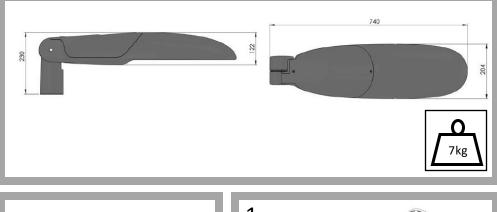


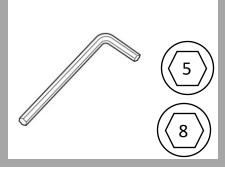


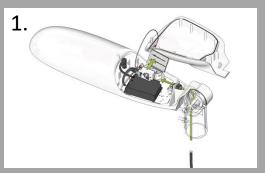


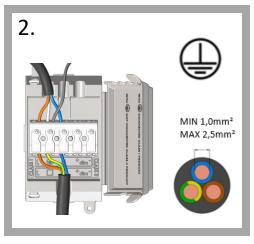


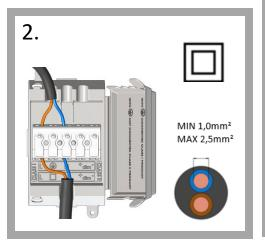




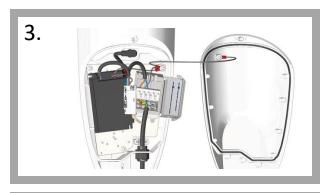


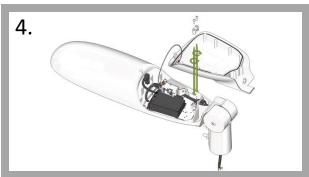


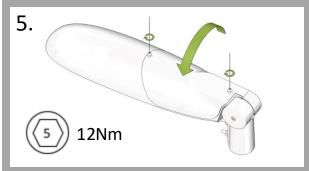


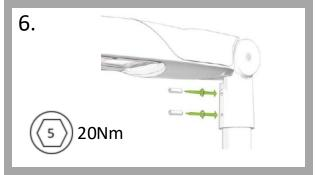


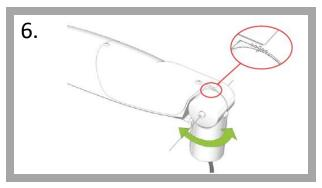


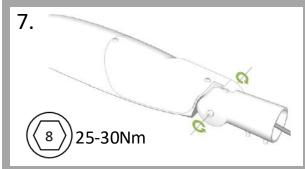












USE CORRECTLY RATED POWERCORD, ACCORDING TO LOCAL LEGISLATION ALWAYS USE FERRULES WHEN CONNECTING THE POWERCORD TO THE LUMINAIRE CHECK MARKINGS ON POWERENTRY CONNECTOR WHEN CONNECTING THE POWERCORD

PLEASE MAKE SURE TO LUBRICATE ALL NUTS/BOLTS WITH AN APPROPRIATE GREASE OR LUBRICATION. SUGGESTION: KROON OIL CERAMIC GREASE.

THE LIGHT SOURCE CONTAINED IN THIS LUMINAIRE SHALL ONLY BE REPLACED BY THE MANUFACTURER OR HIS SERVICE AGENT OR A SIMILAR QUALIFIED PERSON.

Innolumis Public Lighting B.V.

Ariane 4 3824 MB Amersfoort the Netherlands

T +31 (0)33 760 04 34

F +31(0)337600135

E info@innolumis.com



www.innolumis.com